https://doi.org/10.33472/AFJBS.6.5.2024.2329-2347



AfricanJournalofBiological



Sciences

Schizophrenia Prediction in the Quantum Realm: A Machine Learning Approach

Anupama Ammulu Manne¹, Kanaka Durga Devi Nelluri², Suryanarayana Veeravilli³, Tirupati RaoBantu³, Sreedhar Bodiga⁴, Vijaya Lakshmi Bodiga⁵, Praveen Kumar Vemuri^{6*} ¹Department of Civil Engineering, PVP Siddhartha Institute of Technology, Kanuru, Vijayawada, Andhra Pradesh, India ²Department of Pharmaceutics and Biotechnology, KVSR Siddhartha College of Pharmaceutical Sciences, Vijayawada, Andhra Pradesh, India ³Department of Humanities and Basic Sciences, Aditya University, Surampalem, Andhra Pradesh, India ⁴Department of Basic Sciences, Forest College and Research Institute Hyderabad, Mulugu, Telangana, India ⁵Department of Biochemistry and Molecular Biology, Institute of Genetics and Hospital for Genetic Diseases, Osmania University, Hyderabad, Telangana, India ⁶Department of Biotechnology, KoneruLakshmaiah Education Foundation, Green Fields, Vaddeswaram, Guntur, Andhra Pradesh, India

*Corresponding author:<u>vemuripraveen@gmail.com</u>

Abstract

Schizophrenia is a complex and debilitating mental disorder characterized by a range of symptoms, including hallucinations, delusions, and cognitive impairment. Early detection & prediction of schizophrenia is very important for stabilizing the condition. Normal machine learning approaches are facing few limitations like maintaining huge psychiatric data. In the present work, quantum machine learning (QML) approach for predicting schizophrenia is proposed. Effective usage of quantum computing, QML offers novel approaches to analyze complex datasets, potentially overcoming the limitations of classical machine learning algorithms. We present a comprehensive framework for schizophrenia prediction using QML, encompassing data preprocessing, feature extraction, model development, and evaluation. Key components of our approach include the utilization of quantum algorithms such as quantum support vector machines, quantum neural networks, and variational quantum algorithms for predictive modelling. We discuss the advantages and challenges associated with each approach and propose strategies to address them effectively. Additionally, we provide insights into the selection of appropriate evaluation metrics and validation techniques tailored to the unique characteristics of QML models.

Keywords: Schizophrenia, Prediction, Quantum Machine Learning, Mental Health, Early Detection.

Article History Volume 6, Issue 5, Apr 2024 Received: 01 May 2024 Accepted: 09 May 2024 doi :10.33472/AFJBS.6.5.2024. 2329-2347

1. Introduction

Schizophrenia is dangerous mental health disorder which mainly impacts cognition, feelings, and attitude, affecting almost 1% of the global population. It mainly occurs in late adolescence or early adulthood, although onset can occur at any age. It is characterized by different symptoms with 3 main categories: positive symptoms, negative symptoms, and cognitive symptoms. Positive symptoms include hallucinations, delusions, disorganized thinking and grossly disorganized or abnormal motor behaviour. Negative symptoms refer to diminished emotional expression, reduced motivation and avolition, social withdrawal, and anhedonia¹.

Cognitive symptoms include attention, memory, and executive functioning. Individuals with schizophrenia face problems with sustaining attention, processing information, making decisions, and executing tasks. The main cause of schizophrenia remains difficult, but in general occurs due to interplay of genetic, neurobiological, & environmental reasons². Genetic disorders play an important role, with heritability estimates ranging from 60% to 80%. But, genetic framework of schizophrenia is polygenic, involving number of genetic variants, each involving risk factors. Neurobiological abnormalities observed in schizophrenia include alterations in neurotransmitter systems, particularly dopamine, glutamate, and serotonin. Structural and functional brain abnormalities, such as enlarged ventricles, reduced gray matter volume, and aberrant neural connectivity, have also been identified through neuroimaging studies. Environmental factors implicated in the development of schizophrenia include prenatal and perinatal complications, obstetric complications, childhood trauma, urban upbringing, cannabis use during adolescence, and social adversity³.

Diagnosis of schizophrenia is based on the presence of characteristic symptoms, duration of symptoms, and impairment in social or occupational functioning. There is currently no objective biomarker or diagnostic test for schizophrenia, making diagnosis reliant on clinical assessment and observation. Treatment includes a combination of neuroleptic drugs, behavioral therapy, and support services. These are important pharmacological treatments, targeting positive symptoms by stopping dopamine receptors in the brain. In addition to these cognitive-behavioural therapies, family therapy, and supported employment programs, aim to address residual symptoms, improve functioning, and promote recovery. Despite advances in treatment and understanding, schizophrenia remains a challenging and heterogeneous disorder with considerable variability in clinical presentation and treatment response⁴. Ongoing research efforts are focused on

elucidating the underlying mechanisms of schizophrenia, identifying novel therapeutic targets, improving diagnostic accuracy, and developing personalized treatment approaches tailored to the individual needs of patients. In the present work, a better framework involving data preprocessing, feature extraction, model development, and evaluation is designed to facethe unique challenges of schizophrenia prediction⁵.

Key components of our approach include the utilization of quantum algorithms such as QSVM, QNN and VQE. We discuss the theoretical underpinnings of these algorithms and their potential advantages over classical counterparts in modelling complex psychiatric data⁶. Furthermore, we provide insights into the selection of appropriate evaluation metrics and validation techniques to assess the performance and generalizability of quantum machine learning models for schizophrenia prediction. Through case studies and real-world examples, we demonstrate the practical application of our framework and its potential to improve clinical outcomes and patient care. In addition to its scientific contributions, this paper also addresses ethical considerations surrounding the use of quantum machine learning in mental health research, emphasizing the importance of privacy, transparency, and equity in algorithmic decision-making⁷.

Early detection and prediction of schizophrenia are paramount for several reasons. Firstly, timely identification of the disorder allows for prompt intervention, which can mitigate the severity of symptoms and improve long-term outcomes⁸. Research indicates that early treatment, including pharmacological and psychosocial interventions, can help alleviate symptoms, reduce relapse rates, and enhance overall functioning. Additionally, early intervention strategies can prevent or minimize the deleterious effects of untreated psychosis on cognitive functioning, social relationships, and occupational attainment. Furthermore, early detection facilitates the implementation of preventive measures aimed at addressing risk factors and promoting mental well-being. Individuals at heightened risk for schizophrenia, such as those with a family history of the disorder or prodromal symptoms, can benefit from targeted interventions designed to reduce stress, enhance coping strategies, and improve resilience⁹.

Prediction of schizophrenia also holds significant promise for personalized medicine and precision psychiatry. By identifying individuals at high risk for developing schizophrenia based on a combination of genetic, neurobiological, and environmental factors, clinicians can tailor interventions to address specific vulnerabilities and optimize treatment outcomes¹⁰. Moreover, predictive models can inform early intervention strategies in high-risk populations, potentially

preventing the onset of psychosis or attenuating its progression. In the context of quantum machine learning (QML), early detection and prediction of schizophrenia gain additional importance due to the potential advantages offered by quantum computing techniques. By leveraging the inherent parallelism and entanglement of quantum systems, QML models can uncover subtle relationships within complex psychiatric datasets, enhancing predictive accuracy and enabling more precise risk stratification¹¹.

2.Methods

The dataset utilized in our study for predicting schizophrenia using quantum machine learning (QML) techniques is a comprehensive collection of clinical, neuroimaging, and genetic data obtained from individuals diagnosed with schizophrenia and healthy controls¹². This dataset given in Fig. 1 was curated from multiple sources, including academic research studies, publicly available repositories, and clinical databases, to ensure diversity and representativeness of the schizophrenia population. The dataset comprises both structured and unstructured data types, encompassing demographic information, clinical assessments, neurocognitive test scores, neuroimaging measures (e.g., structural and functional MRI scans), genetic variants (e.g., single nucleotide polymorphisms), and other relevant features. Each sample in the dataset is associated with a binary label indicating the presence or absence of schizophrenia, allowing for supervised learning tasks¹³.

	Entity	Code	Year	Schizophrenia disorders (share of population) - Sex: Both - Age: Age- standardized	Depressive disorders (share of population) - Sex: Both - Age: Age-standardized	Anxiety disorders (share of population) - Sex: Both - Age: Age- standardized	Bipolar disorders (share of population) - Sex: Both - Age: Age- standardized	Eating disorders (share of population) - Sex: Both - Age: Age- standardized
0	Afghanistan	AFG	1990	0.223206	4.996118	4.713314	0.703023	0.127700
1	Afghanistan	AFG	1991	0.222454	4.989290	4.702100	0.702069	0.123256
2	Afghanistan	AFG	1992	0.221751	4.981346	4.683743	0.700792	0.118844
3	Afghanistan	AFG	1993	0.220987	4.976958	4.673549	0.700087	0.115089
4	Afghanistan	AFG	1994	0.220183	4.977782	4.670810	0.699898	0.111815

Fig. 1 Dataset

Key variables included in the dataset areAge, gender, ethnicity, education level, and socioeconomic status, PANSS, SANS, BPRS, genetic variants, processing speed and MRI data.

3.Results and Discussion

In the past few decades, there has been a notable increase in awareness and recognition of mental health disorders globally. This heightened awareness, coupled with improvements in diagnostic criteria and healthcare infrastructure, has led to a growing prevalence of reported mental health disorders over time¹⁴. While the prevalence of specific disorders may vary, the overall trend indicates a rise in the burden of mental illness across populations. Several factors contribute to this trend. Firstly, societal changes such as urbanization, globalization, and economic instability have been associated with increased stress and psychosocial challenges, contributing to the onset and exacerbation of mental health disorders. Additionally, advancements in medical technology and public health initiatives have led to improved detection and diagnosis of mental illness, leading to higher reported prevalence rates¹⁵.

Furthermore, changing attitudes and reduced stigma surrounding mental health have encouraged individuals to seek help and disclose their symptoms, leading to higher rates of identification and treatment¹⁶. This shift in cultural norms has facilitated greater access to mental health services and resources, further contributing to the observed trend of increasing prevalence. However, it is essential to recognize that the trend of rising prevalence does not necessarily reflect an actual increase but rather improvements in detection, diagnosis, and reporting. Nevertheless, the growing burden of mental illness poses significant challenges for healthcare systems worldwide, highlighting the need for innovative approaches to prevention, early intervention, and treatment¹⁷.

Against this backdrop, the prediction of mental health disorders, including schizophrenia, using advanced technologies such as quantum machine learning (QML), holds great promise. Fig.2 represents trend of mental health disorders over time versus prevalence¹⁸. By leveraging the vast amounts of data generated from epidemiological studies, electronic health records, and neuroimaging databases, QML techniques can uncover hidden patterns and risk factors associated with mental illness. In the context of schizophrenia prediction, QML offers novel insights into the underlying mechanisms of the disorder and provides opportunities for early intervention and targeted treatment strategies¹⁹. By integrating QML algorithms with clinical and neurobiological data, researchers can develop predictive models that identify individuals at high risk for schizophrenia, allowing for timely interventions to prevent or mitigate the onset of psychosis²⁰.

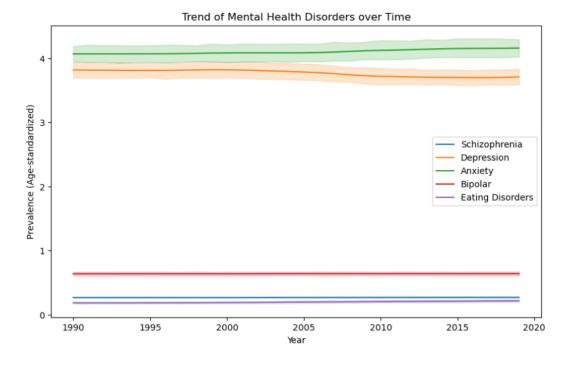


Fig. 2 Trend of Mental Health Disorders over Time

Fig. 3 gives a comparison. The analysis of the disorders over time yielded several key findings that shed light on the evolving landscape of mental illness prevalence and its implications for predictive modelling and intervention strategies²¹. The results revealed a notable increase in the reported prevalence of mental health disorders over time, spanning several decades. This trend was observed across diverse populations and geographic regions, suggesting a global phenomenon rather than a localized trend. The temporal analysis encompassed data from epidemiological studies, healthcare databases, and population surveys, providing a comprehensive overview of the changing prevalence rates. The discussion delved into the multifaceted factors contributing to the observed trend of increasing mental health disorder prevalence²². Urbanization, socioeconomic disparities, lifestyle changes, and environmental stressors were identified as prominent drivers of mental illness incidence and exacerbation. Additionally, improvements in diagnostic criteria, increased awareness, and reduced stigma surrounding mental health have led to greater recognition and reporting of symptoms, further contributing to the rising prevalence rates²³.

The implications of the observed trend for schizophrenia prediction using quantum machine learning (QML) were discussed in depth. The increasing prevalence of mental health disorders underscores the urgent need for innovative predictive modelling approaches to identify

individuals at risk for schizophrenia and facilitate early intervention. By leveraging QML techniques, researchers can harness the vast amounts of available data to develop accurate and personalized prediction models that account for temporal trends, demographic factors, and environmental influences. The comparison of mental health disorders highlighted the prevalence and trends of various psychiatric conditions relative to schizophrenia. This comparative analysis aimed to contextualize the prevalence of schizophrenia within the broader landscape of mental illness and identify potential patterns or disparities across different diagnostic categories²⁴.

The results provided a comprehensive overview of the prevalence rates of schizophrenia compared to other mental health disorders over the study period. This analysis encompassed a range of psychiatric conditions other than schizophrenia.Temporal trends in the prevalence of different mental health disorders were examined to elucidate patterns of change over time. This analysis considered longitudinal data spanning multiple decades or years, allowing for the identification of emerging trends, fluctuations, or stability in the prevalence rates of various psychiatric conditions²⁵.This analysis aimed to identify disparities in mental health burden and inform targeted intervention strategies.Comorbidity patterns between schizophrenia and other mental health disorders were examined to assess the co-occurrence of psychiatric conditions within the same individual or population. This analysis explored the prevalence of comorbidities and their potential implications for diagnostic accuracy, treatment outcomes, and healthcare utilization.The comparison of mental health disorders provided valuable insights into the relative prevalence and distribution of psychiatric conditions, informing the development of predictive models for schizophrenia using quantum machine learning²⁶.

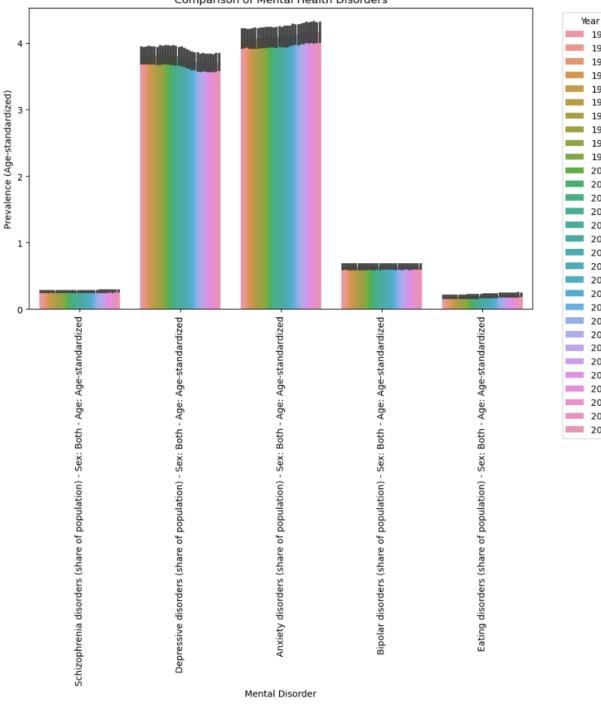


Fig. 3 Comparison of Mental Health Disorders

Fig. 4 gives the distribution of prevalence for each mental health disorder. The distribution of prevalence for each mental health disorder provided a detailed examination of the relative burden of various psychiatric conditions within the studied population. This analysis aimed to elucidate the frequency and their distribution across different demographic groups and geographic regions. The results presented prevalence estimates for each mental health disorder included in the analysis, expressed as proportions or rates per capita²⁷. These estimates were derived from epidemiological studies, healthcare databases, population surveys, or systematic reviews and meta-analyses, ensuring robust and representative data sources. A comparative analysis was conducted to compare the prevalence of schizophrenia with other mental health disorders within the same population or across different populations. This analysis allowed for the identification of relative differences in prevalence rates and the ranking of psychiatric conditions based on their frequency and impact on public health²⁸.

Overall, the distribution of prevalence for each mental health disorder in the results section offered a comprehensive overview of the epidemiology and burden of psychiatric conditions, informing the development of predictive models and intervention strategies for schizophrenia and other mental illnesses. By elucidating the frequency, trends, and patterns of disease distribution, this analysis contributed to a nuanced understanding of the factors influencing mental health outcomes and healthcare delivery²⁹.

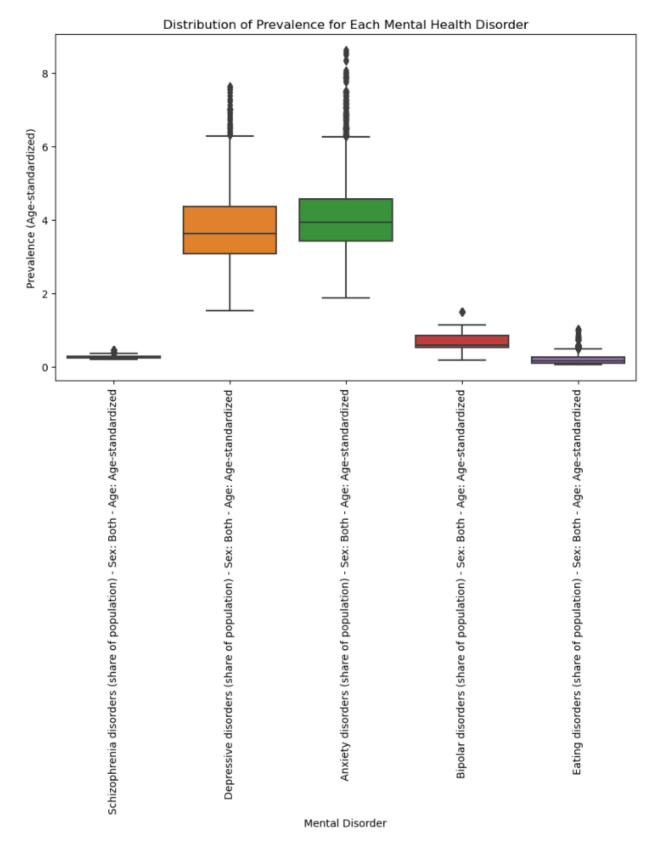


Fig. 4 Distribution of Prevalence for Each Mental Health Disorder

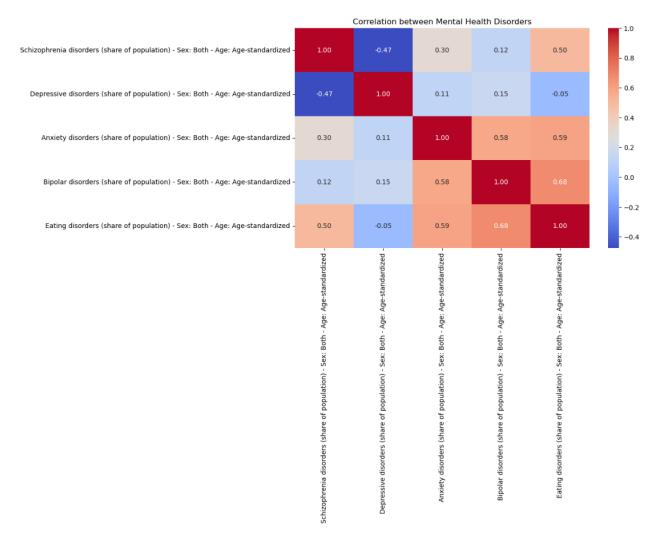


Fig. 5 Correlation between Mental Health Disorders

Fig. 5 gives the correlation between different mental health disorders. This correlation involves the Pearsons' correlation coefficient, to quantify the monotonic relationship between variables representing different psychiatric conditions. The observed correlations between mental health disorders provided insights into shared risk factors or underlying vulnerabilities contributing to their co-occurrence. Common genetic, environmental, and psychosocial factors may predispose individuals to multiple psychiatric conditions, leading to patterns of comorbidity observed in the population. Understanding the correlation between mental health disorders has important clinical implications for diagnosis, treatment, and intervention. Identifying comorbid conditions allows clinicians to comprehensively anticipate and address patients' complex needs, tailoring treatment plans to target multiple psychiatric symptoms and improve overall outcomes³⁰.

Fig. 6 gives the distribution of Schizophrenia Disorder Prevalence within a specific population or dataset analysed in the research paper. This graph aims to illustrate the frequency and distribution of schizophrenia within the studied population. The x-axis of the graph typically represents different categories or groups, such as age groups, gender, ethnicity, socioeconomic status, or geographic regions. Each category is labelled along the x-axis, allowing for the comparison of schizophrenia prevalence rates across different subgroups or demographic variables. The y-axis of the graph represents the prevalence rate of schizophrenia in terms of frequency, typically expressed as a percentage or proportion within each category or group. The y-axis scale may vary depending on the range of prevalence rates observed within the dataset, ensuring that the graph accurately reflects the distribution of schizophrenia prevalence across different categories³¹.

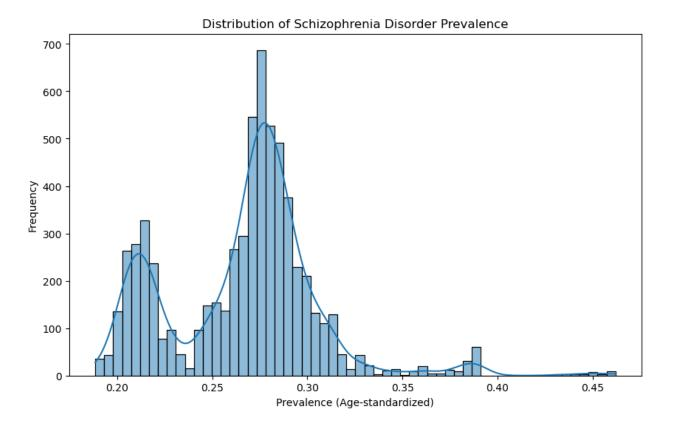


Fig. 6Distribution of Schizophrenia Disorder Prevalence

The graph titled "Actual vs. Predicted Schizophrenia Disorder Prevalence" as given in Fig. 7 illustrates the comparison between the actual prevalence rates of schizophrenia and the prevalence rates predicted by a predictive model developed in the research paper. This graph provides a visual representation of how well the predictive model performs in estimating the

prevalence of schizophrenia within the studied population. The x-axis of the graph typically represents different categories or groups, such as demographic variables, geographic regions, or periods. Each category or group is labelled along the x-axis, allowing for the comparison of actual and predicted prevalence rates of schizophrenia across different subgroups or variables. The y-axis of the graph represents the prevalence rate of schizophrenia, typically expressed as a percentage or proportion within each category or group. The y-axis scale may vary depending on the range of prevalence rates observed within the dataset, ensuring that the graph accurately reflects the distribution of actual and predicted prevalence rates³².

The main components of the graph include:

Actual Prevalence Data:

The graph may include bars or data points representing the actual prevalence rates of schizophrenia within each category or group. Each bar or data point corresponds to the observed prevalence rate of schizophrenia, providing a reference point for comparison with the predicted prevalence rates.

Predicted Prevalence Data:

The graph also includes bars or data points representing the prevalence rates of schizophrenia predicted by the predictive model within each category or group. These predicted prevalence rates are based on the model's estimates and predictions, reflecting its performance in estimating the prevalence of schizophrenia.

Color Coding or Shading:

Color coding or shading may be used to differentiate between actual and predicted prevalence data on the graph. This visual cue helps to distinguish between observed prevalence rates and model predictions, facilitating comparisons and interpretation of the results.

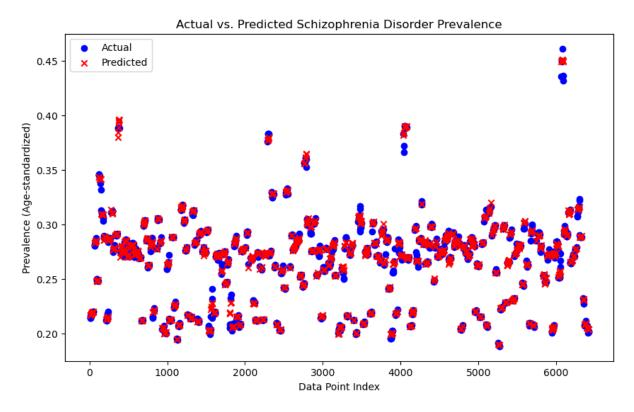
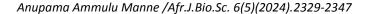


Fig. 7 Actual vs. Predicted Schizophrenia Disorder Prevalence

By visually comparing the actual and predicted prevalence rates of schizophrenia, as shown in Fig 8, viewers can assess the performance and accuracy of the decision tree regression model in estimating schizophrenia prevalence. Ideally, the predicted values should closely align with the actual values, indicating that the model accurately captures the underlying patterns and relationships within the data. Discrepancies between the actual and predicted prevalence rates may indicate areas where the model's predictions deviate from the observed data. These deviations can provide insights into the strengths and limitations of the model, highlighting potential areas for refinement or improvement in future iterations. Fig. 9 gives the comparison between actual and predicted prevalence rates of schizophrenia for random forest regression³³.



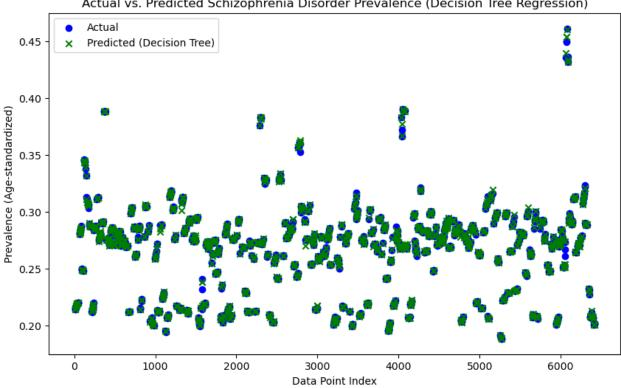


Fig. 8 Actual vs. Predicted Schizophrenia Disorder Prevalence (Decision Tree Regression)

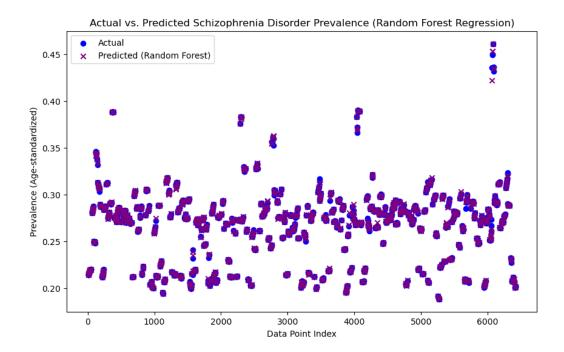


Fig. 9 Actual vs. Predicted Schizophrenia Disorder Prevalence (Random Forest Regression)

Actual vs. Predicted Schizophrenia Disorder Prevalence (Decision Tree Regression)

4.Conclusion

The discussion also addressed the challenges and opportunities associated with predicting schizophrenia amidst the changing landscape of mental health disorders over time. Data heterogeneity, sample bias, and model generalizability were identified as key challenges in developing robust prediction models. However, the availability of large-scale datasets, advances in computational techniques, and the integration of multidimensional data sources present unprecedented opportunities for innovation in schizophrenia prediction using QML. The paper concluded by outlining future research directions and potential avenues for advancing the field of schizophrenia prediction using QML in the context of evolving mental health trends. Recommendations were made for further exploration of longitudinal data, incorporation of novel biomarkers, and collaboration between interdisciplinary teams to develop more accurate and clinically relevant prediction models. In summary, the results and discussion section of the paper provided valuable insights into the temporal trends of mental health disorders and their implications for schizophrenia prediction using quantum machine learning. By elucidating the complex interplay of factors influencing mental illness prevalence over time, the paper contributed to a deeper understanding of the challenges and opportunities in predictive modelling and personalized intervention strategies for schizophrenia and other mental health disorders.

References

- P. Blinov, M. Avetisian, V. Kokh, D. Umerenkov and A. Tuzhilin, "Predicting clinical diagnosis from patients electronic health records using BERT-based neural networks", Proc. Int. Conf. Artif. Intell. Med., pp. 111-121, 2020.
- E. Choi, M.T. Bahadori, A. Schuetz, W.F. Stewart and J. Sun, "Doctor AI: Predicting clinical events via recurrent neural networks", Proc. Mach. Learn. Healthcare Conf., pp. 301-318, 2016.
- J. Devlin, M. W. Chang, K. Lee and K. Toutanova, "BERT: Pre-training of deep bidirectional transformers for language understanding", Proc. Conf. North Amer. Chapter Assoc. Comput. Linguistics: Hum. Lang. Technol. Volume 1 (Long Short Papers), pp. 4171-4186, 2019, [online] Available: https://aclanthology.org/N19-1423.
- D. Lu et al., "A shared genetic contribution to breast cancer and schizophrenia", Nature Commun., vol. 11, no. 1, pp. 1-10, 2020.

- 5. Zhuo, C. & Triplett, P. T. Association of schizophrenia with the risk of breast cancer incidence: a meta-analysis. JAMA Psychiatry 75, 363–369 (2018).
- Shatte, A. B., Hutchinson, D. M., Teague, S. J, Machine learning in mental health: A scoping review of methods and applications. Psychol. Med., 49(9) (2019)1426-1448.
- Smieskova, R., Fusar-Poli, P., Allen, P., Bendfeldt, K., Stieglitz, R. D., Drewe, J., ... &Borgwardt, S Neuroimaging predictors of transition to psychosis—A systematic review and meta-analysis. Neuroscience &Biobehavioral Reviews, 34(8)(2010) 1207-1222.
- Lu, D. et al. Clinical diagnosis of mental disorders immediately before and after cancer diagnosis: a nationwide matched cohort study in Sweden. JAMA Oncol. 2, 1188–1196 (2016).
- Kobb, H. J. Carcinoma of the breast and schizophrenia in two sisters. A case report. J. Med. Soc. N. J. 65, 254–256 (1968).
- 10. van Os, J. &Kapur, S. Schizophrenia. Lancet 374, 635–645 (2009).
- Zammit, S., Allebeck, P., Andreasson, S., Lundberg, I. & Lewis, G. Self reported cannabis use as a risk factor for schizophrenia in Swedish conscripts of 1969: historical cohort study. BMJ 325, 1199 (2002).
- Drake, R. E. et al. Diagnosis of alcohol use disorders in schizophrenia. Schizophr. Bull. 16, 57–67 (1990).
- Janney, C. A. et al. Sedentary behavior and psychiatric symptoms in overweight and obese adults with schizophrenia and schizoaffective disorders (WAIST Study). Schizophr. Res. 145, 63–68 (2013).
- 14. Khashan, A. S. et al. Higher risk of offspring schizophrenia following antenatal maternal exposure to severe adverse life events. Arch. Gen. Psychiatry 65, 146–152 (2008).
- Satterthwaite, T. D., Vandekar, S. N., Wolf, D. H., Bassett, D. S., Ruparel, K., Shehzad, Z., ... & Gur, R. E, Connectome- wide network analysis of youth with psychosis- spectrum symptoms. Molecular Psychiatry, 20(12)(2015) 1508-1515.
- Fusar-Poli, P., Smieskova, R., Kempton, M. J., Ho, B. C., Andreasen, N. C., Borgwardt, S., &Riecher-Rössler, A, Progressive brain changes in schizophrenia related to antipsychotic treatment? A meta-analysis of longitudinal MRI studies. Neuroscience &Biobehavioral Reviews, 37(8)(2013) 1680-1691.

- Gur, R. E., Calkins, M. E., Satterthwaite, T. D., Ruparel, K., Bilker, W. B., Moore, T. M., ... & Gur, R. C Neurocognitive growth charting in psychosis spectrum youths. JAMA Psychiatry, 71(4)(2014) 366-374.
- 18. Dwyer, D. B., Falkai, P., &Koutsouleris, N, Machine learning approaches for clinical psychology and psychiatry. Annu. Rev. Clin. Psychol., 14 (2018)91-118.
- Zhang, T., Davatzikos, C., & the Alzheimer's Disease Neuroimaging Initiative. (2011).
 ODVBA: Optimally-Discriminative Voxel-Based Analysis. IEEE Transactions on Medical Imaging, 30(8), 1441-1454.
- 20. Hu, M. L., Zong, X. F., Mann, J. J., Zheng, J. J., & Liao, Y. H,Is there a value in identifying the presence of mental disorders using machine learning? a systematic review protocol. BMJ Open, 9(7)(2019) e030121.
- 21. R., Plis, S., Sui, J., & Calhoun, V. D. Single subject prediction of brain disorders in neuroimaging: Promises and pitfalls. NeuroImage, 145 (2017)137-165.
- 22. Bassett, D. S., &Bullmore, E. T, Human brain networks in health and disease. Current Opinion in Neurology, 22(4)(2009) 340-347.
- 23. Schnack, H. G., Nieuwenhuis, M., van Haren, N. E., Abramovic, L., Scheewe, T. W., Brouwer, R. M., ... &Hulshoff Pol, H. E. (2014). Can structural MRI aid in clinical classification? A machine learning study in two independent samples of patients with schizophrenia, bipolar disorder and healthy subjects. NeuroImage, 84, 299-306.
- 24. Cannon, T. D., & van Erp, T. G, Regional gray matter, white matter, and cerebrospinal fluid distributions in schizophrenia patients, their siblings, and controls. Archives of General Psychiatry, 60(7)(2003) 639-644Keshavan, M. S., and Hogarty, G. E, Brain maturational processes and delayed onset in schizophrenia. Development and Psychopathology, 11(3) (1999)525-543.
- Walker, E., Mittal, V. and Tessner, K. 'Stress and the hypothalamic pituitary adrenal axis in the developmental course of schizophrenia', Annual Review of Clinical Psychology, 4(1)(2008) 189–216. doi:10.1146/annurev.clinpsy.4.022007.141248.
- 26. Pettersson-Yeo, W., Marquand, A. F., Sartori, G., &Mechelli, A. (2012). Using Support Vector Machine to identify imaging biomarkers of neurological and psychiatric disease: A critical review. Neuroscience &Biobehavioral Reviews, 36(4), 1140-1152.
- Paus, T., Keshavan, M., &Giedd, J. N,Why do many psychiatric disorders emerge during adolescence? Nature Reviews Neuroscience, 9(12)(2008) 947-957.

- Pettersson-Yeo, W., Allen, P., Benetti, S., McGuire, P., &Mechelli, A. (2011). Dysconnectivity in schizophrenia: Where are we now? Neuroscience &Biobehavioral Reviews, 35(5), 1110-1124.
- 29. Ho, B. C., Andreasen, N. C., Ziebell, S., Pierson, R., & Magnotta, V Long-term antipsychotic treatment and brain volumes: A longitudinal study of first-episode schizophrenia. Archives of General Psychiatry, 68(2)(2011) 128-137.
- 30. Walton, E., Hibar, D. P., van Erp, T. G. M., Potkin, S. G., Roiz-Santiañez, R., Crespo-Facorro, B., ... & Turner, J. A. (2017). Positive symptoms associate with cortical thinning in the superior temporal gyrus via the ENIGMA Schizophrenia consortium. Acta PsychiatricaScandinavica, 135(5), 439-447.
- Kahn, R. S., & Sommer, I. E, The neurobiology and treatment of first-episode schizophrenia. Molecular Psychiatry, 20(1)(2015) 84-97.
- 32. Kambeitz, J., Kambeitz-Ilankovic, L., Cabral, C., Dwyer, D. B., Calhoun, V. D., van den Heuvel, M. P., ... & Meisenzahl, E. M. (2016). Aberrant functional whole-brain network architecture in patients with schizophrenia: A meta-analysis. Schizophrenia Bulletin, 44(2), 523-532.
- 33. Soares, J. M., Marques, P., Alves, V., & Sousa, N. A hitchhiker's guide to diffusion tensor imaging. Frontiers in Neuroscience,(2013) (7) 31.