https://doi.org/10.33472/AFJBS.6.5.2024.7806-7823



AfricanJournalofBiological



Sciences

To Evaluate the Epidemiology, Etiology, Risk Factors and Treatment Management in Chronic Kidney Disease on Children, Adult and Geriatric Patients in a Tertiary Care Teaching Hospital in Nellore, on Study-II Naveena.B¹, Dr. Ronald Darwin*²

¹Research Schoolar, Vels institute of science, technology and advanced studies (VISTAS), Chennai-600117, Tamilnadu, India.

Corresponding author: *2Professor & Head, Department of Pharmacology, Vels institute of science, technology and advanced studies (VISTAS), Chennai-600117, Tamilnadu, India.

*Author for correspondence: navi.dimpu@gmail.com

ABSTRACT

Chronic renal failuredisease is a abnormal function of the kidney that lead an ckd. This research study was cited in the journal of IJPQA as Study-I. Cross sectional and prospective observational study 1 to 3 these studies are designed. The population size was 564 volunteers. The duration of this study from October 2021 to March 2024. The objective assess the epidemiology, causes and pharmacological management to all 3 groups of population in research study-II. The results was conclude for adults(46%) are more effective in epidemiology factor when compared to other groups. The etiological cause in children are glomerulonephritis(42%), adults are increasing glucose levels (31%), hypertension(31%) and geriatric are pyelonephritis(32%) these causes is more effective than other causes. The risk factors on ckd in children and geriatrics are kidney disease for adults are diabetes mellitus when compared to other risks. The treatment management in all age groups of patients are preferred a hemodialysis therapy it is more effective to the adult creatinine decrease % (70%) BUN decreasing % (69%) when compared to children creatinine decrease % (35%) BUN decreasing % (30%) and geriatric creatinine decrease % (38%) BUN decreasing % (38%) ckd patients. The study was concluded that initial may diagnosis not be enter into end stage renal failure And also minimize the risk and etiological factors about on ckd that lead not enter into worsening condition of kidney functioning.

Keywords: Study-II, adults, kidney diseases, BUN and chronic kidney disease.

Article History Volume 6, Issue 5, 2024 Received: 22 May 2024 Accepted: 29 May 2024 doi:10.33472/AFJBS.6.5.2024. 7806-7823

INRODUCTION

Chronic renal disease was a life threatening condition and it is major health problem in a world^{1,2}. This condition became an intensive clinical and epidemiological research from the past decade. Belonging to the past the chronic kidney disease research literature created a definition of CKD³. That has to report of CKD research problematic⁴.

Chronic kidney disease is refers as reduce renal function⁵. In this disease are having stages are 1 to 5. Depends on this stage the condition of end stage renal failure patients are becoming a end final stage of the function of kidney. Moreover the prevalence of ckd is more in stage 3 with 11 to 13% when compared to other stages⁶.

In 2008 and 30 years before the children are more prevalent as shown as 9 million have faced renal replacement therapy⁷. Where early diagnosed the ckd children's it may prevents the dialysis or renal replacement. However, this therapy will not for all ckd children's it depends on their kidney function⁸. Epidemiology factor on adults in united state are affected with renal failure because of the risk factors from 1990 to 2016⁹. In Nepal the epidemiology factor are more in adults. 6.0% of the male population is effected with end stage renal failure because of occurrence overweight, hypertension and older age etc¹⁰.

Epidemiology factor of ckd in geriatrics are very common disease of renal failure. Mostly the elders are affected by some causes such as hypertension, diabetes age factor and life style¹¹. The united state was estimated a renal failure patients of geriatrics. In 1900 year the elders are affected with ckd as 4%. In 2000 year the geriatrics are effected as 12% and to becoming at 2030 the geriatric epidemiology factor will be rises as 20% with the prevalence of ckd^{12,13}.

Etiological factor in children are having birth defects in chronic kidney disease on children are congenital defects, hypertension, chronic increase glucose level in the body, glomerulopathies and acute renal disease etc, ¹⁴. One of the etiological factors is protein-energy wasting syndrome in the disease of CKD the patient has a poor nutritional diet such as improper food intake, due to low appetite and some dietary restrictions these occur in dialysis in CKD patients and also become a mortality and morbidity ¹⁵. In adults, the etiological factors are hypertension, diabetes mellitus, chronic glomerulonephritis, autosomal dominant uropathy, chronic interstitial nephritis

and obesity. These factors are occurring in a chronic renal failure disease¹⁶. While in geriatric the causes are cardiovascular disease, diabetes, hypertension and autoimmune disease. Some other conditionsfor the geriatric to undergo hemodialysis such as abnormal GFR, hematuria, glomerulonephritis and proteinuria¹⁷.

Risk factors of chronic renal failure onNAPRTCS registry in children with ckd was identify as a several risk factors of CKD such as hypertension, proteinuria, anemia and dyslipidemia and nonmodifiable such as stage of renal failure, age and primary disease of risk factors in renal failure childrens¹⁸.

Chronic renal disease from 10 years onwards explore the risk in adult population. This disease is a more effective to the females when compared to males. In I,II,III stages of ckd in these stages the adult population are affecting more because of the causes are hypertension, diabetes, obesity, hematuria, GFR, serum lipids, smoking status and consumption alcohol¹⁹.

In geriatric population diabetes, anemia, high blood pressure, advancing age and concomitant these are high risk factor to lead an end stage renal failure. Especially diabetes mellitus type-2 are very high risk to the geriatric subjects²⁰.

The **Treatment management** in end stage renal failure are in the Greek word, dialysis is derived as a Dia means 'through' and lysis means 'loosening or splitting'. Dialysis is the kidney replacement therapy. It is equipment artificial to filtrate the blood in chronic renal failure patients to remove excess water, toxins and solutes. End stage condition their preferred dialysis therapy this dialysis is a better outcome to the ckd people²¹.

Hemodialysis therapy is the better treatment management to control the body levels for end stage renal disease. This disease is more affected to the geriatrics when compared toother age groups of population. The goal of renal replacement therapy is to provide some physical activities, psychological attention and social activities that will helpful to the patients to be strong in the therapy of treatment²².

In the childrensrenal failure condition is a worsening condition to the children to enter in the end stage chronic treatment with hemodialysis. Mostly the chidrens are lead a ckd by the causes of protein energy malnutrition and chronic diseases²³.

The young populationwho are ageing in their life decreases their organ function, which leads to worse conditionsfor the subjects of ckd patients. In adult patients, reducing the body mass index, controlling the serum albumin, maintaining a glomerular filtration rate and controlling liver blood flow may not be followed this particular person may face acute and chronic kidney disease²⁴. The treatment of geriatric chronic kidney disease patients have a particular treatment for a particular condition of disease especially for cardiovascular disease, cerebrovascular disease and hypertension in that condition this treatment of hemodialysis will reduce the blood pressure²⁵ and also acute kidney disease the higher risk for the geriatrics to enter into end-stage renal failure²⁶. The guidelines of the pharmacological treatment of chronic kidney disease it is useful for CKD patients they will help them not enter into hemodialysis condition²⁷. In the Udhanam region of AP in India there conducted a study and the study determined that chronic kidney disease can be terminated in case before the patients of chronic diseases (diabetes, hypertension, hereditary and cardiovascular disease) there been screened initially may terminated the ckd²⁸.

AIM AND OBJECTIVE

The aim of the study to analyse the epidemioloy, causesfsctors and pharmacological treatment in all 3 groups of population in the research study-II.

OBJECTIVE

- Monitoring the subjects to identify the causes in the children, adult and geriatric patients
- Assessing the prevalence factor in 3 age group of volunteers are childrens, adult and geriatrics with renal failure disease.
- ➤ Monitoring the CKD patients in the hemodialysis therapy by using creatinine and BUN values of chronic renal failure.
- ➤ Collecting the data from the patients by communicate with volunteers.

MATERIALS AND METHODS

Site of the study

Vijaya super speciality hospital, nellore, AP. In the nephrology department. Research study is conducted from october 2021 to march 2024.

Sample size

The sample population is the 564 subjects. 91 are children, 261 are adults and geriatric 212 subjects.

Study design

- For epidemiology the study design is a cross sectional study
- Etiological causes are prospective obeservational study-1
- ➤ Risk factors is prospective obeservational study-2
- ➤ Pharmacological management is prospective obeservational study-3

Criteria for sample selection

Inclusion criteria:

- ➤ Who are willing to sign in informed consent form on research area.
- Above 6 years old age group of volunteers are included.
- All groups of people with ckd are included but above the 6 years old
- ➤ Who are in the end stage renal failure subjects are included.
- The hemodialysis volunteers are included in this study.

Exclusion criteria:

- ➤ Who are not accept the informed consent form and not able to participate are excluded.
- ➤ Pregnancy, lactating mother, weakness patients and not in end stage renal disease are excluded.
- ➤ Without ckd with other chronic disease are present there are excluded.
- > Below the age of 6 years volunteers are excluded

Study population

The population were selected based on criterias are inclusion and exclusion. In this study are followup the sujects are above 6 years subjects in the research study.

Methods

- > Choosing a site for the research study
- Applying the proposal to the IEC department to get an approval for the research study
- ➤ Design a informed consent form for the patient welling in the participation in the research study.
- > Design a patient data collection form for conclude the results.

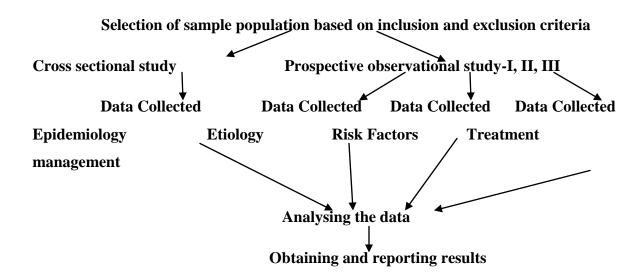
Data collection

Data to be collected based upon 4 methods which includesi.,edemographic and history details for epidemiology data, the prospective observational study are following the risk factors, causes and treatment management for collecting the data.

Statistical analysis:

The statistical analysis are using in this research study by using the IBM SPSS software for showing the results were utilizing a plots, graphs pie diagrams, mean and bar diagrams in the 23.0 version of the software.

WORK PLAN



RESULTS

This study was published as study-I in the journal of international journal of pharmaceutical quality assurance. This study is a study-II was resulted as per the data which are collected from the patients about on epidemiology, etiology, risk factors and treatment management on chronic kidney disease.

Table-1: The study on Epidemiology factoronckd patients

S.NO	STUDYDESIGN	STUDY	AGE GROUPS	NO OF	EPIDEMIOLOGY
		DURATION	OF	PATIENTS	%
			POPULATION		
			(IN YEARS)		
1			Children	91	16%
	Cross sectional	OCT 2021 to	(Above 6-14)		
2	study	MARCH	Adult	261	46%
		2024	(19-64)		
3			Geriatric	212	38%
			(Above 65)		
TOTAL				564	100%

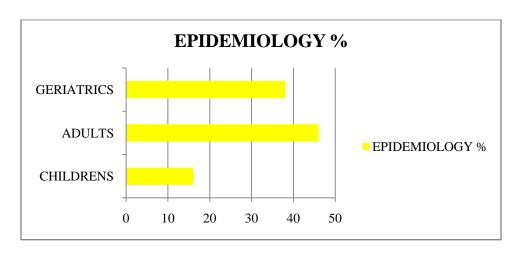


Fig-1: The frequency of epidemiology in ckd patients

Table-2: The Frequency of sex parameter in CKD patients

SEXGROUPS	SEX PARAMETERS(%)					
-	NO	%				
MALES	303	54%				
FEMALES	261	46%				
TOTAL	564	100%				

Fig-2: Frequency of sex in CKD patients

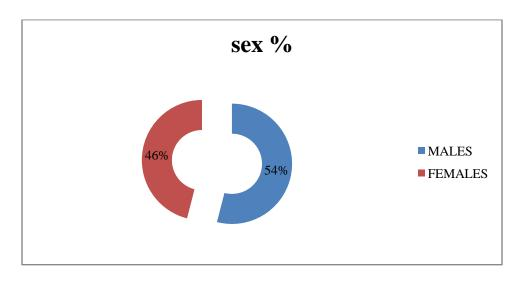


Table-3: The study of Etiological Factor in CKD patients

STUDY	CAUSES	IOLOG	ICAL					
					FACT	ORS %		
			CHIL	DRENS	ADI	ULTS	GERI	ATRICS
			NO	%	NO	%	NO	%
	Diabetes mellitus		9	10%	81	31%	30	14%
	Hypertension		-	-	81	31%	55	26%
	Glomerulonephritis	-	38	42%	26	10%	10	5%
	Pyelonephritis		3	3%	-	-	68	32%
	Renal artery stenosis	-	-	-	8	3%	-	-
	Renal calculi	-	7	8%	22	8%	10	5%
	Polycystic kidney	-	5	5.5%	8	3%	8	4%
Prospective	disease	OCT						
observation	Congenital defects of	2021 to	25	27.5%	-	-	-	-
al study –I	the kidney or bladder	MARCH						
	Secondary causes	2024	-	-	10	4%	11	5%
	(SLE, rheumatoid							
	arthritis, HIV, drugs-							
	gold, heroin use etc.)							
	Drugs (NSAIDS,	1	4	4%	25	10%	20	9%
	Aminoglycoside etc.)							
Total			91	100%	261	100%	212	100%

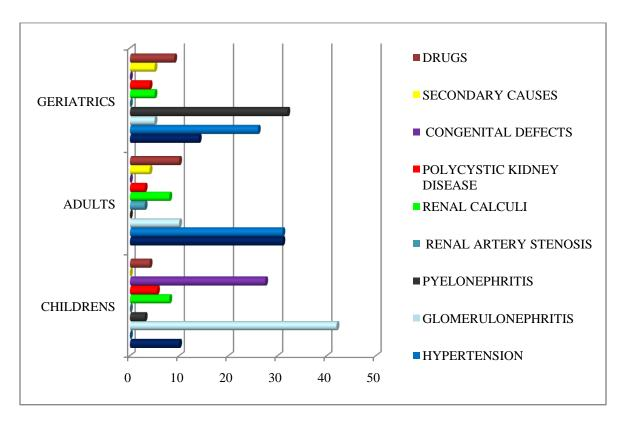


Fig-3: The Frequency of Etiological Factors in CKD patients

Table-4: The study of Risk Factors in CKD patients

STUDY	RISK FACTORS	YEAR	NO OF PATIENTS WITH RISK FACTORS							
			CHILDREN S		ADULTS		GERIATRICS			
			NO	%	NO	%	NO	%		
	Diabetes mellitus		10	11%	75	29%	45	21.2%		
	Hypertension		_	-	66	25%	47	22.1%		
	Obesity		2	2.1%	9	3%	-	-		
	Age and race		-	-	6	2%	7	3.3%		
	Family history of		3	3.2%	15	6%	8	4%		
	CKD									

	Kidney diseases		34	37.4%	13	5%	62	29.2%
	kidney stones		8	9%	25	10%	9	4.2%
	Malignancy Acute		-	-	8	3%	9	4.2%
Prospective	kidney injury	OCT 2021						
observational	Congenital defects	to	29	32%	-	-	-	-
study -II	Autoimmune	MARCH	1	1.1%	10	4%	5	2.4%
	diseases	2023						
	Infections like Hep C		2	2.1%	-	-	-	-
	and HIV							
	Nephrotoxics		2	2.1%	34	13%	20	9.4%
	(NSAIDS,							
	Aminoglycoside etc)							
Total			91	100%	261	100%	212	100%

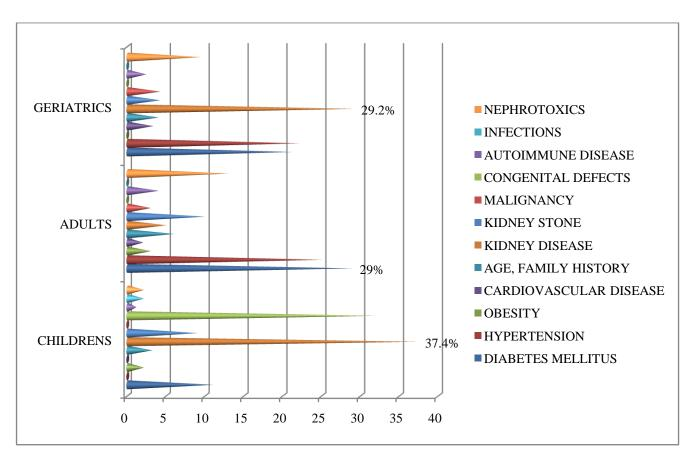


Fig-4: The Frequency of Risk Factors in patients

Table-5: The study on Treatment Management in CKD patients

YEAR	STUDY	Groups	Hemodi alysis	Creatinine% (0.6-1.5 mg/dl)			Bun% (17-49 mg/dl)				
				No	Increa sing %	No	Decrea sing %	No	Increasi ng %	No	Decreas ing %
		Childrens	91	59	65%	32	35%	64	70%	27	30%
OCT 2021	Prospecti										
to	ve	Adults	261	79	30%	182	70%	81	31%	180	69%
MARCH	observatio	Geriatrics	212	131	62%	81	38%	131	62%	81	38%
2023	nal	Total	564								
	study -III										

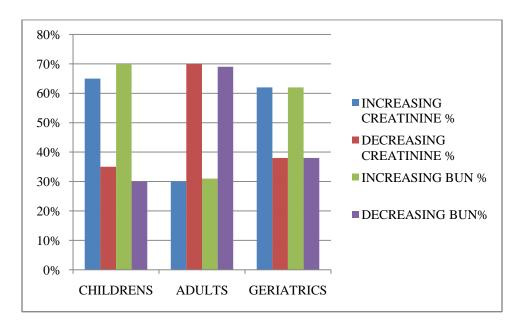


Fig: 5 The Frequency of Treatment Management for ckd patients

DISCUSSION

End stage renal failure is life threatening disease to all age group of peoples. This study was cited as Study-I in the international journal of pharmaceutical quality assurance. As per this study was done as study-II. This study was determined on prevlence, factors and treatment management in childrens, adults and geriatrics on chronic kidney disease. The research conducted from October 2021 to march 2024. Design of the research study is cross sectional study for epidemiology, etiology is prospective observational study-1 to 3.

The frequency and determination of epidemiology factor in end stage renal failure are having more percentage to the adults(46%) when compared to geriatrics(38%) and childrens(16%) was showed in the table-1. The frequency is showed in fig-1 same differences of epidemiology factor in 3 groups. The sex paremeters are high in males compared to females.

The determination and frequency an causes of etiological factor in 3 groups are highly causing factor are shown in table-2 and fig-2 to the childrens are Glomerulonephritis(42%) when compared to other etiological causes such as hypertension(0%), Diabetes mellitus(10%), renal calculi(8%)Pyelonephritis(3%), Renal artery stenosis(0), Polycystic kidney disease(5.5%), secondary causes(0%), Congenital defects of the kidney or bladder(27.5%), drugs (4%),

Adultsare Diabetes Mellitus(31%), Hypertension(31%) when compared to other etiological causes such as renal caculi(8%), congenital defects(0%), glomerulonephritis(10%), secondary causes(4%), Pyelonephritis(0%), Renal artery stenosis(3), drugs(10%), Polycystic kidney disease(3%) and geriatrics are pyelonephritis(32%) when compared to other etiological causes such as glomerulonephritis(5%), Diabetes mellitus(14%), pyelonephritis(32%), Hypertension(26), Renal artery stenosis(0), Renal calculi(5%), congenital defects(0%), Polycystic kidney disease(4%), Secondary causes (5) and drugs (9%).

The determination and frequency of risk factors are when compared to all the risk factor some factors are reflecting to the 3 age group of population with ckd are shown in table-3 and fig-3. In the childrens are kidney disease(37.4%) are highly effected when compared to other risk factors include asage(0%), Diabetes mellitus(11%), obesity(2.1%), Hypertension(0%), Family history of CKD(3.2%), kidney stones(9%), congenital defects(32%), Malignancy Acute kidney injury(0%), Autoimmune diseases(1.1%), Infections like Hep C and HIV(2.1%), Nephrotoxics (2.1%), for adults are diabetes mellitus(29%) is highly effected to the chronic kidney disease in adults when compared to other risk factors such as Hypertension(25%), Obesity(3%), nephrotoxics(13%), Age and race(2%), Family history of CKD(6%), Kidney diseases(5%), autoimmune disease(4%), kidney stones(10%), Malignancy Acute kidney injury(3%), Congenital defects(0%) and Infections (0%), and geriatrics having high risk factor is kidney disease(29.2%) when compared to other risk factors are Diabetes mellitus(21.2%), Hypertension(22.1%), Obesity(0%), Age and race(3.3%), Family history of CKD(4%), Malignancy Acute kidney injury(4.2%), Congenital defects(0%), Autoimmune diseases(2.4%), kidney stones(4.2%), Infections (0%) and Nephrotoxics (NSAIDS, Aminoglycoside etc) (9.4%).

In the treatment management of chronic kidney disease was determined and frequency on this study are focused on hemodialysis as per this data has been collected by using BUN and creatinine values about in children, adult and geriatric patients with end stage renal failure are shown in table-4 and fig-4. In childrens the creatinine increasing(65%) and decreasing(35%) of creatinine values, the BUN values are increasing(70%) and decreasing(30%) values, Adults the creatinine increasing(30%) and decreasing(70%) of creatinine values, the BUN values are increasing(31%) and decreasing(69%) values and geriatrics the creatinine increasing(62%) and decreasing(38%) of creatinine values, the BUN values are increasing(62%) and decreasing(38%)

values. When compared to all age groups the hemodialysis therapy are more effective to the adults when compared to other groups are childrens and geriatrics ckd population.

CONCLUSION

Chronic kidney disease is a very common disease now a days and also it is having a mortality andmorbidity rate for this world. In the initial stage of chronic kidney disease patient taking a better treatment there are not enter into end stage renal failure. And also who are affected with cause and risk factors that the population has been take precaution that not lead an end stage of ckd.

ACKNOWLEDGEMENTS

The author is a sincerely thank to our beloved management of school of pharmacy, VISTAS, Chennai and vijaya super speciality hospital Nellore management. For supporting in a research study

REFERENCE

- 1. Sanjay K, Agarwal. Chronic kidney disease and its prevention in India. J. of the international society of Nephrology, 2005; (98):S41-5. doi: 10.1111/j.1523-1755.2005.09808.x.
- 2. Robert Thomas M.D. AbbasKanso, M.D and John R. Sedor, M.D. chronic kidney disease and its complications. J. of prime care. 2009; 35(2):329-vii.doi: 10.1016/j.pop.2008.01.008.
- 3. Hsu CY and Chertow GM. Chronic renal confusion: insufficiency, failure, dysfunction, or disease. J. Am Kidney Dis. 2000; 36(2):415-8. doi: 10.1053/ajkd.2000.8996.
- 4. Jones CA, MCQuillan GM, Kusek JW, et al,. Serum creatinine levels in the US population: third National Health and Nutrition Examination Survey. J. AM J Kidney Dis. 1998; 32(6):992-9. doi: 10.1016/s0272-6386(98)70074-5.
- 5. Darcy K Weidemann, MD, MHS, Alison G. Abraham, PH D, Jennifer L. Roem, MS, Susan L. Fruth, MD, PHD, Bradley A. Warady, MD. Plasma soluble urokinase plasminogen activator receptor (suPAR) and CKD progression in children. AM J Kidney Dis. 2020: 76(2); 194-202.doi: 10.1053/j.ajkd.2019.11.004.

- 6. Nathan R. Hill, Samuel T. Fatoba, Jason L. Oke, Jennifer A. Hirst, Christopher A. O'Callaghan, Daniel S. Lasserson and F.D. Richard Hobbs. Global prevalence of chronic kidney disease-systematic review and meta analysis. J. of plos one. 2016; 11(7): e0158765. doi: 10.1371/journal.pone.0158765.
- 7. Jerome Harambat, Karlijn J. Van Stralen, Jon Jin Kim and E. Jane Tizard. Epidemiology of chronic kidney disease in children, J. of springer. 2011; 27(3):363-73. doi: 10.1007/s00467-011-1939-1.
- 8. Jerome Harambet, Karlijn J Van Stralen, Jon Jin Kim, Jane Tizard. Epidemiology of chronic kidney disease in children. J. of pediatric nephrology.2012; 27(3):363-73. doi: 10.1007/s00467-011-1939-1.
- 9. PanelyanXie. Benjamin Bowe, Ali H. Mokdad, Hong Xian, Yan Yan, Tingting Li, Geetha Mad Dukuri, Cheng-You Tsai, Tasheia Floyd, Ziyad Al-Aly. Analysis of the global burden of disease study highlights the global, regional, and national trends of chronic kidney disease epidemiology from 1990 to 2016. J. of kidney International. 2018; 94(3): 567-581. doi: https://doi.org/10.1016/j.kint.2018.04.011.
- 10. Nil Poudyal, KhemBahadurKarki, NamunaShrestha, Krishna Kumar Aryal and Namra Kumar Mahato. Prevalence and risk factors associated with chronic kidney disease in Nepal: evidence from a nationally reprensentative population-based cross-sectional study. J. of renal medicine. 2022; 12(3):e057509. doi: 10.1136/bmjopen-2021-057509.
- 11. Mary Mallappallil, Eli A Friedman, Barbara G Delano, Samy I MC Farlane and Moro O Salifu. Chronic kidney disease in the elder: evaluation and management. J. of clinpract. 2015; 11(5): 525–535.doi: 10.2217/cpr.14.46.
- 12. Mary Mallappallil, Eli A Friedman, Barbara G Delano, Samy I McFarlane, Moro O Salifu. Chronic kidney disease in the elderly: evaluation and management. J. of clin pract. 2014; 11(5):525-535. doi: 10.2217/cpr.14.46.
- 13. Centers for Disease Control and Prevention (CDC) Public health and aging: trends in aging Unites States and worldwide. MMWRMorb Mortal Wkly Rep. 2003; 52(6):101–106.

- 14. Julie r ingelfinger, KamyarKalantar-zadeh, Franz Schaefer, P.K.T. Li, Guillermo Garcia Garcia, W.G. Couser, T.Erk, C. Kernahan, Charlotte Osafo, Miguel Riella, L. Segantini, Elena. Zakharova. World kidney day 2016: averting the legacy of kidney disease-focis on childhood. The journal of international journal of organ transplantation medicine, April 2016; 85(2):63-69.doi: 10.5414/CNP061.
- 15.M. Turner, Carolyn Bauer, Mattew K. Abramowitz, Michal L. Melamed. Thomas H. Hostetter. Treatment of chronic kidney disease. J. of kidney international. 2012; 81(4): 351-362.doi: 10.1038/ki.2011.380.
- 16. Anna Filipska, Borys Bohdan, Piotr Pawel Wieczorek, NataliiaHudz. Chronic kidney disease and dialysis: incidence and prevalence in the world. J. of pharmacia. 2021; 68(2): 463-470.doi: https://doi.org/10.3897/pharmacia.68.e65501.
- 17. LissaneSeifu, Seifemichael Getachew, Bezaye Abebe, ZerihunDebay. Clinical and epidemiological profiles of patients with end stage kidney disease on dialysis at dialysis centers in addisababa, Ethiopia. Ethiopa journal of health sciences. 2023; 33(3):499-506. doi: 10.4314/ejhs.v33i3.13.
- 18. Nivedita kamath, arpanalyengar, nivya George and Valerie a. luyckx. Risk factors and rate of progression of ckd in children. J of kidney int rep. 2019; 4(10):1472-1477.doi: 10.1016/j.ekir.2019.06.004.
- 19. Yamagata, k. ishida, t. sairenchi, h.takahashi and s. ahba. Risk factors for chronic kidnay disease in a community-based population:a 10-year follow-up study. J of kidney international. 2007; 71(2):159-66. doi: 10.1038/sj.ki.5002017.
- 20. Rinku joshi, prativasubedi, gopalkumaryadav and sitaramkhadka. Prevalence and risk factors of chronic kidney disease among patients with type 2 diabetes mellitus at a tertiary care hospital in nepal: a cross sectional study. J of BMJ. 2023. 13(2):e067238. doi: 10.1136/bmjopen-2022-067238.

- 21. Sudhir K. Bowry, Emanuele Gatti. Impact of hemodialysis therapy on America of chronic kidney disease: the potential mechanisms. J. blood purification. 2011; 32(3): 210-219.doi: 10.1159/000329573.
- 22. Manjuri Sharma, ProdipDoley, Himanab Jyoti Das. Etiological profile of chronic kidney disease: a single-center retrospective hospital-based study. Saudi journal dis transplantation. 2018; 29(2): 409-413. doi: 10.4103/1319-2442.229297.
- 23. M. Kanitkar. Chronic kidney disease in children: an Indian perspective. The journal of med j armed forces india. 2009 Jan; 65(1): 45-49. doi: 10.1016/S0377-1237(09)80055-5.
- 24. Asad Ali Merchant, MD MScCHP(C), Erick Ling, MD Ph D. An approach to treating older adults with chronic kidney disease. J. of national library of medicine. 2023;195(17): E612-E618. doi: 10.1503/cmaj.221427
- 25. J. Michael Lazarus, Jacques J. Bourgoignie, Vardaman M. Buckalew, Tom Greene, Andrew S. Levey, N.CaroleMilas, Lata Paranandi, John C. Peterson, Jerome G. Porushet., al. Achievement and safety of a low blood pressure goal in chronic renal disease. J. of hypertension. 1997; 29: 641-650. doi: https://doi.org/10.1161/01.HYP.29.2.641
- 26. Asad Ali Merchant, MD MScCHP©, Erick Ling, MD PhD. An approach to treating older adults with chronic kidney disease. J. of CMAJ. 2023; 195(17): E612-E618.doi: 10.1503/cmaj.221427.
- 27. Adeera Levin, MD, Brenda Hemmelgarn, MD PhD, Bruce Culleton, MD MSc, Sheldon Tobe, MD, Philip McFarlane, MD PhD, Marcel Ruzicka, MD PhD, Kevin Burns, MD, Braden Manns MD MSc et., al. Guidelines for the management of chronic kidney disease. J. of national library of medicine. 2008; 179(11): 1154-1162.doi: 10.1503/cmaj.080351
- 28.YesubabuKakitapalli, JanakiramAmpolu, Satya Dinesh Madasu, M.L.S. Sai Kumar. Detailed review of chronic kidney disease. J. of Kidney Dis. 2020; 6(2): 85-91. doi: 10.1159/000504622.